

# **COLD WORK TOOL STEELS**

Application Segments			
Cold Work			
Available Product Variants	6		
Long Products*	Plates		
* Presented data refer exclusivly t	o long products. Please observe th	e detailed explanations at the end o	f the data sheet (pdf).
Product Description			
work, with very good toughness a temperatures and single temperin	nd spring properties. BÖHLER K24 g. However, this characteristic tem	is cold work tool steel is essentially a 15 offers the advantage of simple he pering behaviour limits the use of ad unches, center punches, ejector pins	at treatment with very low hardening lyanced coatings. BÖHLER K245 is
Process Melting			
Airmelted			
Properties			
<ul> <li>Toughness &amp; Ductility: very high</li> <li>Compressive strength: good</li> <li>Dimensional stability: good</li> <li>Tensile strength / Yield strength</li> </ul>			
Applications			
<ul><li>Cold Forming</li><li>General Components for Mech Engineering</li></ul>	•	s, Plates, Pins, Punches) > Com	nponents for the recycling industry
Technical data			
Material designation			
1.2101 62SiMnCr4	SELEN		
Chemical composition (wt	%)		
С	Si	Mn	Cr
0.63	1.10	1.10	0.60





#### Material characteristics

	Compressive strength	Dimensional stability during heat treatment	Toughness	Wear resistance abrasive
BÖHLER K245	**	*	****	*
BÖHLER K455	***	*	****	*
BÖHLER K460	***	*	***	**
BÖHLER K720	**	*	***	*

## **Delivery condition**

Hardness (	(HB)	max.	235
i ididiicoo j	(110)	mia.	200

#### Heat treatment

Λ.	nr	nea	lin	
А	ш	ıea	ш	ı

Temperature		Slow controlled cooling in furnace at a rate of 10 to 20 °C/hr (18 to 36 °F/hr) down to approximately 600 °C (1112 °F)    Further cooling in air.
-------------	--	---

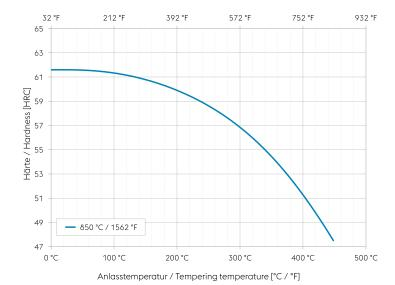
#### Stress relieving

Temperature 650 °C	After through heating, hold in neutral atmosphere for 1-2 hours.    Slow cooling in furnace    Intended to relieve stresses caused by extensive machining or in complex shapes.
--------------------	---

#### Hardening and Tempering

Temperature	830 to 860 °C	Quenching: Oil, salt bath (for small sizes).    Holding time after temperature equalization: 15 to 30 minutes.    After hardening, tempering to the desired working hardness according to the tempering chart.
-------------	---------------	--

## Tempering chart



Specimen size: square 20 mm (0,787 inch)

Slow heating to tempering temperature immediately after hardening.

Time in furnace 1 hour for each 20 mm (0,787 inch) of workpiece thickness but at least 2 hours.

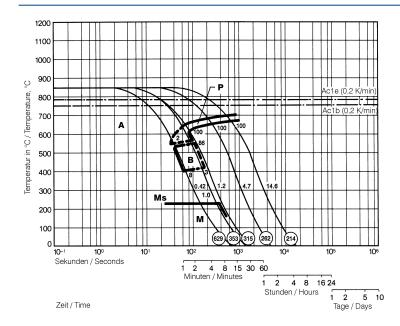
- 1. Tempering at 200 to 250  $^{\circ}\text{C}$  (392 to 482  $^{\circ}\text{F})$  to working hardness
- 2. Partial tempering at 500 to 550  $^{\circ}\text{C}$  (932 to 1022  $^{\circ}\text{F})$  to spring hardness

Please refer to the tempering chart for guide values for the achievable hardness after tempering.

Slow cooling to room temperature after each tempering step is recommended.



## Continuous cooling CCT curves



Austenitising temperature: 845 °C / 1553 °F

Holding time: 15 minutes

O Vickers hardness

2...100 phase percentages

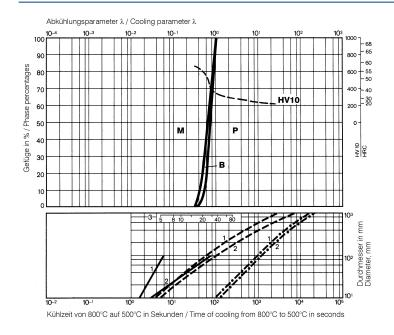
0.42...14.6 cooling parameter  $\lambda,$  i.e. duration of cooling from 800 to 500 °C (1472 to 932 °F) in s x  $10^{-2}$ 

A... Austenite P... Perlite B...Bainite

M... Martensite

Ms... Martensite starting temperature

## Quantitative phase diagram



HV10... Vickers Hardness

M... Martensite

B...Bainite P... Perlite

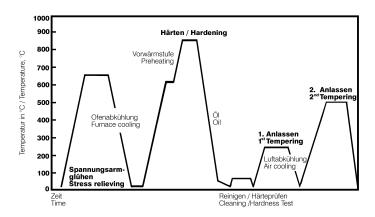
-- Water cooling

- - - Oil cooling - • - Air cooling

1... Edge or face 2... Core



## Heat treatment sequence



## **Physical Properties**

Temperature (°C)	20
Density (kg/dm³)	7.7
Thermal conductivity (W/(m.K))	30
Specific heat (kJ/kg K)	0.46
Spec. electrical resistance (Ohm.mm²/m)	0.35
Modulus of elasticity (10 <sup>3</sup> N/mm <sup>2</sup> )	



#### Thermal Expansions between 20°C | 68°F and ...

Temperature (°C)	100	200	300	400	500
Thermal expansion $(10^{-6} \text{ m/(m.K)})$	12.4	12.1	12.6	12.8	13

If other available product variants are listed in addition to long products, please note that these may differ in terms of melting process, technical data, delivery and surface condition as well as available product dimensions. For mandatory technical specifications, other requirements and dimensions, please contact our regional voestalpine BÖHLER sales companies. The data contained in this brochure is merely for general information and therefore shall not be binding on the company. We may be bound only through a contract explicitly stipulating such data as binding. Measurement data are laboratory values and can deviate from practical analyses. The manufacture of our products does not involve the use of substances detrimental to health or to the ozone layer.

#### voestalpine BÖHLER Edelstahl GmbH & Co KG

Mariazeller Straße 25 8605 Kapfenberg, AT T. +43/50304/20-0 E. info@bohler-edelstahl.at https://www.voestalpine.com/bohler-edelstahl/de/

