

HIGH SPEED STEELS

Application Segments

Cutting Tools	Automotive	
---------------	------------	--

Available Product Variants

Long Products*	Plates

Product Description

BÖHLER S600 - "The high-speed steel"

Ideal for mills, twist drills, and taps, broaches, cold-work tools. BÖHLER S600 is the most commonly used high-speed steel and is the starting material for our customers who deal with high-speed steel.

Process Melting

Airmelted or Airmelted + ESR (ISORAPID)

Properties

- > Toughness & Ductility: high
- > Wear Resistance : high
- > Compressive strength: high
- > Edge Stability : high
- > Grindability: high
- > Hot Hardness (red hardness): high

Applications

- > Broaches and Reamers
- > Gear Cutting, Shaving and **Shaping Tools**
- > Powder Pressing
- > Special Cutting Tools
- > Wear parts

- > Cold Forming / Coining
- > Injection Components
- > Rolling
- Standard Parts (Molds, Plates, Pins, Punches)
- > Thread rolling
- > Fine Blanking, Stamping, Blanking
- Other Automotive Components (Turbochargers, Piston Rings, Sensors, etc.)
- > Shearing / Machine Knives
- > Twist Drills and Taps
- > Blades for Sawing Machines

Technical data

Material designation		Standards	
1.3343	SEL	4957	EN ISO
HS6-5-2C	EN		



^{*} Presented data refer exclusivly to long products. Please observe the detailed explanations at the end of the data sheet (pdf).



Chemical composition (wt. %)

С	Cr	Мо	V	W
0.9	4.1	5	1.8	6.2

Material characteristics

	Compressive strength	Grindability	Red hardness	Toughness	Wear resistance	Edge Stability
BÖHLER S600	***	***	***	**	**	***
BÖHLER S200	***	**	***	**	***	**
BÖHLER S400	***	***	***	***	**	**
BÖHLER S401	**	***	**	***	**	***
BÖHLER \$404	**	***	**	***	**	**
BÖHLER S405	***	***	**	***	**	**
BÖHLER \$430	**	***	**	***	**	**
BÖHLER S500	***	***	***	**	***	***
BÖHLER S601	***	***	***	**	**	***
BÖHLER S607	***	***	***	**	***	***
BÖHLER S630	***	***	***	**	**	***
BÖHLER S705	***	***	****	**	**	***
BÖHLER S730	***	***	***	**	**	****

Delivery condition

Annealed

Hardness (HB)	max. 280
Ultimate tensile strength (UTS) (MPa)	max. 950
Tensile Strength (MPa)	max. 950

Hardened and Tempered

The second of th	
Hardness (HRC)	min. 62 bars hardened and tempered (BHT)

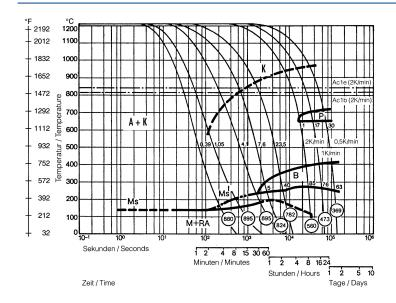




Heat treatment

Annealing							
Temperature	Temperature 770 to 840 °C Controlled slow cooling in furnace (10 - 20°C / h (50 - 68°F / h)) to approx. 600°C (1110 cooling.						
Stress relieving							
Temperature	Temperature Slow cooling furnace. To relieve stresses set up by extensive machining or in tools of intrical shape. After through heating, hold in neutral atmosphere for 1 to 2 hours.						
Hardening and Temp	Hardening and Tempering						
Temperature Salt bath, vacuum Preheating: 1st stage ~ 500 °C, 2nd stage ~ 850 °C, 3rd stage ~ 1050 °C Austenitising: 1100 - 1210 °C, holding time after complete heating 80 seconds, maximum 150 seconds, to avoid material damage due to overheating. Quenching: oil, warm bath (500 - 550 °C), gas							
Temperature S50 to 570 °C Slow heating to tempering temperature immediately after austenitising. Dwell time in the furnace 1 hour per 20 mm material thickness (at least 1 hour) Slow cooling to room temperature 3 tempering cycles recommended Hardness see tempering chart							

Continuous cooling CCT curves



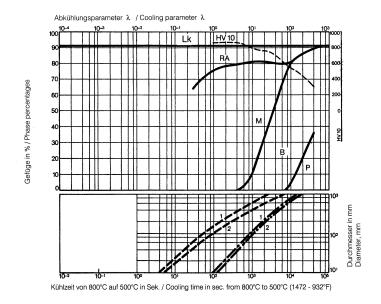
Austenitising temperature: 1210°C (2210°F) Holding time: 180 seconds

A....Austenite B....Bainite K....Carbide P....Perlite M....Martensite

RA...Retained Austenite



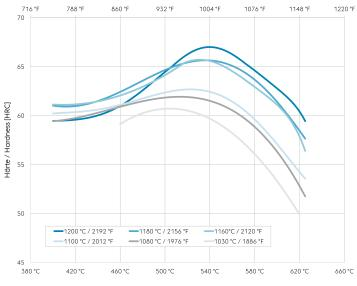
Quantitative phase diagram



- A....Austenite
- B....Bainite
- K....Carbide P....Perlite
- M....Martensite
 RA...Retained Austenite

- 1....Edge or Face 2....Core 3....Jominy test: distance from
- quenched end
- oilcooling
- aircooling

Tempering Chart



Anlasstemperatur / Tempering Temperature [°C / °F]

Vacuum

Holding time 3 x 2 hours Specimen size: square 25 mm





Physical Properties

Temperature (°C)	20
Density (kg/dm³)	8.07
Thermal conductivity (W/(m.K))	21.8
Specific heat (kJ/kg K)	0.433
Spec. electrical resistance (Ohm.mm²/m)	0.47
Modulus of elasticity (10 ³ N/mm ²)	219

Thermal Expansions between 20°C | 68°F and ...

Temperature (°C)	100	200	300	400	500	600	700
Thermal expansion (10^{-6} m/(m.K))	11.5	11.7	12.2	12.4	12.7	13	12.9

If other available product variants are listed in addition to long products, please note that these may differ in terms of melting process, technical data, delivery and surface condition as well as available product dimensions. For mandatory technical specifications, other requirements and dimensions, please contact our regional voestalpine BÖHLER sales companies. The data contained in this brochure is merely for general information and therefore shall not be binding on the company. We may be bound only through a contract explicitly stipulating such data as binding. Measurement data are laboratory values and can deviate from practical analyses. The manufacture of our products does not involve the use of substances detrimental to health or to the ozone layer.

voestalpine BÖHLER Edelstahl GmbH & Co KG

Mariazeller Straße 25 8605 Kapfenberg, AT T. +43/50304/20-0 E. info@bohler-edelstahl.at https://www.voestalpine.com/bohler-edelstahl/de/

