

HIGH SPEED STEELS

Application Segments				
Cutting Tools	Automotive			
Available Product Variant	S			
Long Products*	Plates			
* Presented data refer exclusivly	to long products. Plea	se observe the de	tailed explanatio	ns at the end of the data sheet (pdf).
Product Description				
BÖHLER \$790 MICROCLEAN – "	The 1 st MICROCLEAN	1 "		
High-speed steel manufactured in technology gives it good toughne	n a powder metallurgy ss and excellent work	process, with goo ability, including th	od hot hardness, ne best machinab	compressive strength, and wear resistance. PM illity.
Process Melting				
Powder metallurgy				
Properties				
 Toughness & Ductility : high Wear Resistance : good Compressive strength : good Edge Stability : good Grindability : high Hot Hardness (red hardness) : 	: good			
Applications				
 Motorsport industry Powder Pressing Special Cutting Tools Technical data	> Broaches > Rolling > Wear par	and Reamers		 Cold Forming / Coining Shearing / Machine Knives
Material designation	Standa		ENISO	-
1.3345	SEL	4957	EN ISO	

voestal	pine
	ONE STEP AHEAD.

HS6-5-3C EN



Chemical composition (wt. %)

С	Cr	Мо	V	W
1.3	4.2	5	3	6.3

Material characteristics

	Compressive strength	Grindability	Red hardness	Toughness	Wear resistance	Edge Stability
BÖHLER \$790 MICROCLEAN	***	***	**	***	**	***
BÖHLER \$290 MICROCLEAN	****	*	***	**	****	***
BÖHLER \$390 MICROCLEAN	***	***	***	***	***	***
BÖHLER \$393 MICROCLEAN	***	***	***	***	***	****
BÖHLER \$590 MICROCLEAN	***	***	***	***	***	***
BÖHLER \$690 MICROCLEAN	***	***	**	****	***	**
BÖHLER \$792 MICROCLEAN	***	***	**	***	**	***
BÖHLER \$793 MICROCLEAN	***	***	***	***	***	***

Delivery condition

Annealed

Hardness (HB)	max. 280 drawn max. 300 HB
Tensile Strength (MPa)	max. 1,020
Yield Strength (N/mm²)	max. 1,020

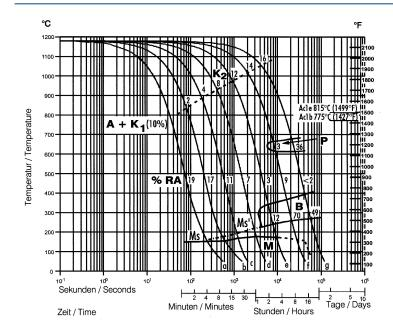




Heat treatment

Annealing		
Temperature	870 to 900 °C	870 to 900°C (1598 to 1652°F) The steel needs to be protected against decarburization. Through heating of the material is followed by controlled, slow furnace cooling at a maximum cooling rate of 10°C (50°F) per hour, down to approx. 700°C (1292°F). Final cooling in air.
Stress relieving		
Temperature	600 to 650 °C	Slow cooling furnace. To relieve stresses set up by extensive machining or in tools of intricate shape. After through heating, hold in neutral atmosphere for 1 to 2 hours.
Hardening and Te	empering	
Temperature	1,050 to 1,200 °C	Salt bath, vacuum Preheating: 1st stage ~ 500 °C, 2nd stage ~ 850 °C, 3rd stage ~1050 °C (for higher austenitising temperature) Austenitising: for cutting applications at higher austenitising temperatures (>1130 °C), holding time after complete heating 80 seconds, maximum 150 seconds, to avoid material damage due to overtime. Austenitising: for cold work applications at lower austenitising temperatures (<1100 °C). Holding time after complete heating 15 to 30 min Quenching: oil, warm bath (500 - 550 °C), gas.
Temperature	560 to 580 °C	Slow heating to tempering temperature immediately after austenitising. Dwell time in the furnace 1 hour per 20 mm material thickness (at least 1 hour) Slow cooling to room temperature between each tempering step 3 tempering cycles recommended Hardness see tempering chart

Continuous cooling CCT curves



Austenitising temperature: 1180°C (2156°F) Holding time: 180 seconds


A....Austenite B....Bainite

K....Carbide
P....Perlite
M....Martensite
RA...Retained Austenite

Sample	λ	HV10	Sample	λ	HV10
а	0,4	811	е	23,0	751
b	1,1	827	f	65,0	560
С	3,0	854	g	180,0	448
d	8,0	855			

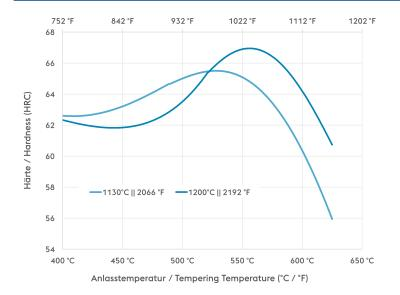


Quantitative phase diagram



- A....Austenite B....Bainite
- K....Carbide
- P....Perlite
- M....Martensite RA...Retained Austenite
- 1....Edge or Face
- 2....Core
 3....Jominy test: distance from quenched end

Tempering Chart



Holding time 3 x 2 hours Specimen size: square 25 mm





Physical Properties

Temperature (°C)	20
Density (kg/dm³)	8
Thermal conductivity (W/(m.K))	24
Specific heat (kJ/kg K)	0.42
Spec. electrical resistance (Ohm.mm²/m)	0.54
Modulus of elasticity (10 ³ N/mm ²)	230

Thermal Expansions between 20°C | 68°F and ...

Temperature (°C)	100	200	300	400	500	600	700
Thermal expansion (10 ⁻⁶ m/(m.K))	11.5	11.7	12.2	12.4	12.7	13	12.9

If other available product variants are listed in addition to long products, please note that these may differ in terms of melting process, technical data, delivery and surface condition as well as available product dimensions. For mandatory technical specifications, other requirements and dimensions, please contact our regional voestalpine BÖHLER sales companies. The data contained in this brochure is merely for general information and therefore shall not be binding on the company. We may be bound only through a contract explicitly stipulating such data as binding. Measurement data are laboratory values and can deviate from practical analyses. The manufacture of our products does not involve the use of substances detrimental to health or to the ozone layer.

voestalpine BÖHLER Edelstahl GmbH & Co KG

Mariazeller Straße 25 8605 Kapfenberg, AT T. +43/50304/20-0 E. info@bohler-edelstahl.at https://www.voestalpine.com/bohler-edelstahl/de/

